جــامـعــة الملك سعود King Saud University

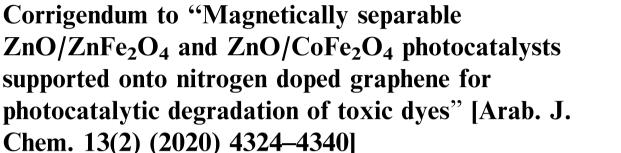
CORRIGENDUM

King Saud University

Arabian Journal of Chemistry

www.ksu.edu.sa







Naresh Chandel^a, Kirti Sharma^a, Anita Sudhaik^a, Pankaj Raizada^{a,b}, Ahmad Hosseini-Bandegharaei^{c,d}, Vijay Kumar Thakur^e, Pardeep Singh^{a,b,*}

^a School of Chemistry, Faculty of Basic Sciences, Shoolini University, Solan, Himachal Pradesh 173212, India

^b Himalayan Centre for Excellence in Nanotechnology, Shoolini University, Solan, HP 173229, India

^c Department of Environmental Health Engineering, Faculty of Health, Sabzevar University of Medical Sciences, Sabzevar, Iran

^d Department of Engineering, Kashmar Branch, Islamic Azad University, PO Box 161, Kashmar, Iran

^e Enhanced Composites and Structures Center, School of Aerospace, Transport and Manufacturing, Cranfield

University, Bedfordshire MK43 0AL, UK

Available online 2 August 2022

The authors recently became aware and regret that in XPS spectra of Figs. 4a, 4c and 4f peaks were imperfectly stretched from the original position. The authors sincerely apologize for the inconvenience caused and state that this error does not affect the interpretation of the conclusion of any results pre-

sented in the article. The corrected Figs. 4a, 4c and 4f appear below.

The authors regret that an error occurred during the compilation of GCMS graphs of MG Fig. 8e and MO Fig. 8f. The corrected graphs of Figs. 8e and 8f appear below.

Peer review under responsibility of King Saud University.



https://doi.org/10.1016/j.arabjc.2022.104131 1878-5352 © 2022 The Author(s). Published by Elsevier B.V. on behalf of King Saud University. All rights reserved.

DOI of original article: 10.1016/j.arabjc.2019.08.005.

^{*} Corresponding author at: School of Chemistry, Faculty of Basic Sciences, Shoolini University, Solan, Himachal Pradesh 173212, India. E-mail address: pardeepchem@gmail.com (P. Singh).

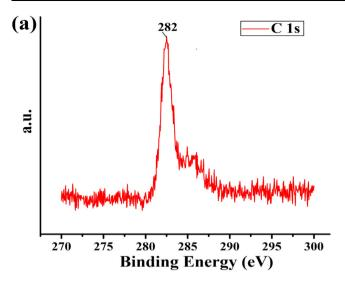


Fig. 4a XPS spectrum of ZnO/ZF/NG and ZnO/CF/NG showing presence of (a) C 1s.

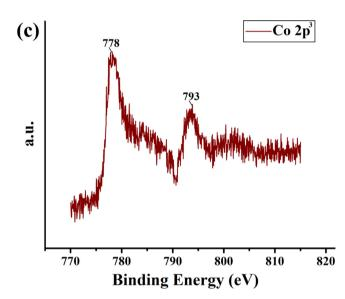


Fig. 4c XPS spectrum of ZnO/ZF/NG and ZnO/CF/NG showing the presence of (c) Co $2p^3$.

The authors regret that an error occurred during the compilation hysteresis curve and magnetic separation of Fig. 9(a-d) ZnO/ZF/NG (a and b) and ZnO/CF/NG(c-d). The authors state that error does not affect the interpretation of the conclusion of any results presented in the article. The corrected Fig. 9(a-d) appears below. The authors sincerely apologize for the inconvenience caused.

The authors state that this error does not affect the interpretation of the conclusion of any results presented in the article. The authors would like to apologise for any inconvenience caused.

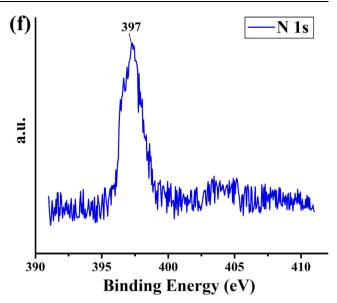


Fig. 4f XPS spectrum of ZnO/ZF/NG and ZnO/CF/NG showing presence of (f) N 1s elements.

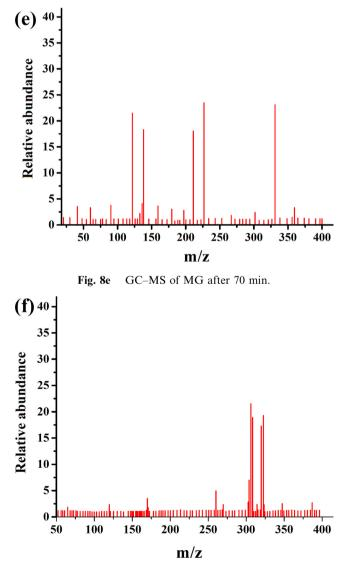


Fig. 8f GC–MS of MO after 150 min.

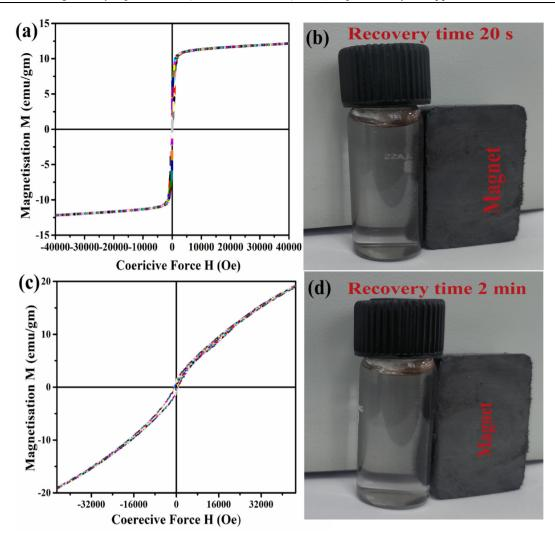


Fig. 9 Hysteresis curve and magnetic separation of ZnO/ZF/NG (a-b), Hysteresis curve and magnetic separation of ZnO/CF/NG (c-d).